How to

Social Media Image Size Cheat Sheet





How to


Social Media Image Size Cheat Sheet

Social media image sizes constantly seem to change. You have the perfect profile picture for your account, and then suddenly, it's changed and looks pixelated. Your social media pages must have high-quality images to maintain a professional look of your business online.


Luckily this handy cheat sheet provides the most recent social media image dimensions as of 2022 for your social media channels.

Facebook


You want to present your business professionally, so your Facebook profile picture should be your logo, but don't forget to set up a good cover photo, too - use one of your product photos that represent your company.



Profile Picture 200x200px




820 x 360 px



1200 x 630 px

Instagram

Your profile photo should be associated with your business - as in Facebook, use your logo for your profile picture.



Profile Picture
Shared Post - Square
320x320px
1080 x 1080 px

your profile page gallery.

By understanding photo dimensions, you will be able to ensure high-grade images that lead to more

Instagram posts are no longer limited to squares. However, Instagram will still crop your images to a square on

www.getpromenade.com